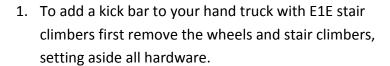
## **E46E Kick Bar Assembly Instructions**For E1E Stair Climbers

Item	Description	Qty.	Part No.
Α	Kick Bar w/ Spring Pins	1	2002-282

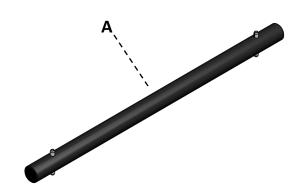
## **Tools Required:**


- (2) 1/2" wrench/socket
- (1) Needle nose pliers



- 2. Take the kick bar (A) and insert it between the stair climbers as shown.
- 3. Holding the assembly together reattach the stair climbers to the hand truck, then reattach the wheels.







www.magcoa.com (800) 255-9390